

# Dr Khadar Lifestyle (The Siri Jeevana)

The Science and Art of Living


### **Contents**

- ♣ About Dr. Khadar
- 4 About Dr. Sarala Bangalore
- ♣ Nutritional contents of Millets
- Benefits of Positive Millets
- ♣ Names of Positive Millets in other languages
- ♣ Daily routine in Dr Khadar Lifestyle
- Dos and don'ts in Food
- ♣ Special diseases protocols
- ♣ Siridhanya and Kashaya for curing cancer
- Vitamins
- ♣ About Bull driven Ghani Cooking Oils Healthy oils.
- Botanical names and common names of medicinal plants



Prepared by Padmaja Umadhar Under the guidance of Dr Khadar.

### About Dr. Khadar Valli



Dr Khadar who is called as "Millet Man of India" and Krushiratna Awardee.

Men who are occupied in the restoration of health of others by the joint exertion of skill and humanity, are above all the greatest. They resemble or replace divinity.

"WHEN FOOD IS WRONG, MEDICINE IS OF NO USE.
WHEN FOOD IS RIGHT, MEDICINE IS OF NO NEED."

--Dr. Khadar Valli

The right kind of food, a simple lifestyle and the right agricultural practices. That is all society needs to mend its ways and get

itself into top health says Dr Khadar Valli, a US returned scientist, who has dedicated his life to build a healthy society after resigning from a lucrative job in an MNC. Dr. Khadar has transformed himself into a healer through food-as-medicine, near Mysore. He has shown that millets can cure almost every conceivable disease including cancer. Moreover, they could prevent cancers too.

The 62-year-old scientist is considered the best Doctor, for extremely complicated situations. There are thousands of Diabetics with gangrenous legs who consider him a messiah for saving their limbs after they were advised to go for amputation. There are epileptics who have lost all hope, who rush to his residence in the interior of TK Layout for deliverance from the various Health problems. He has hardly disappointed any of them.

This 'DOC' in desi khadi does no black magic. He Instead makes small changes in food choices and minimal medication. This is at a minimal cost to the thousands of patients who flock his place and almost ends up delivering MIRACLES. He treats at least 100 patients a day at his residence in TK Layout from Tuesday to Saturday.

Dr Khadar did his MSc (Ed) from Regional College of Education, Mysuru, and PhD on Steroids at Indian Institute of Science, Bengaluru. He has worked as a post-doctoral fellow on Environmental Science at Beaverton Oregon and as scientist in CFTRI for three years. Joining Dupont, he worked for them in India for a year and for four and a half years in the US before settling in Mysuru in 1997.

Another passion of his is Saving the soil for posterity. Dr Khadar feels it can happen only with the right kind of agricultural practices. He is worried that with the kind of crop practices farmers are adopting, the soil may become unfit to grow anything in the next thirty years.

What is the Cause of increasing cases of juvenile diabetes, childhood obesity, early puberty, irregular menstrual cycles, polycystic ovaries, infertility, anemia, low milk supply during breast feeding and constipation? Diet counselors say it is all because of Junk Food... Chocolates, pizzas and your love for non-vegetarian food.

Dr Khadar does not feel this is entirely true. "Oxytocin/estrogen hormones are injected into cows to increase milk yield, micro levels of those hormones present in milk is one reason for early puberty in girls. Alloxan, used as a bleaching agent to bleach wheat flour for production of maida (used for preparing bakery products), obstructs the capacity of the pancreas to produce beta cells, which store and release insulin," he points out.

"We need to start eating positive grains (Siridhanya), fruits and vegetables, palm jaggery (Kappu bella/saate) and use bull driven (seed) oils to stay healthy. Positive grains are not only nutritious, they can be grown in dry land and need only 20 cm of rainfall. As high as 60 percent of the available land in India is dry land. So, if farmers cultivate positive grains, there could be no drought in the next 50 years," he reasons.



Dr Khadar grows as many as 38 crop varieties including positive grains at home and uses 'Kaadu Chaitanya dravana' a microbial liquid for farming in his 8 acres of dry land in Bidirenahalli in the Kabini backwaters in HD Kote, Karnataka. He even gives a live demonstration on the right agricultural practices at his farm in the name of Jungle Krishi which is actually the jungle farming. His daughter Dr Sarala, a homeopathy doctor and wife Usha, have been partnering Dr Khadar in his cause.

### About Dr. Sarala



Dr. Sarala who is daughter of Dr. Khadar Valli and Usha Madam. She is a resident of Mysuru. She completed BHMS from the government homeopathic college. She was the topper of her batch. Also, she won a gold medal from Rajiv Gandhi University of Health Sciences. She is married to Mr. Kushal, an environmental engineer.

The world may know that she is a trained Bharatanatyam dancer and a certified yoga teacher but let us know unknown facts about her as follows.

Dr. Sarala learned Jungle Krushi (Jungle farming) from Dr. Khadar from childhood. As part of it, the cultivation of millets the

Siridhanya from beginning to the end of its lifecycle, which includes preparation of soil, sowing, adding manure and preparation of organic fertilizers, growing crops and managing soil.

Through Jungle Krushi program and Karnataka farmers association, she is used to train farmers and provide lectures to them. With that, lot of farmers got to know how best they can cultivate with in the natural available resources.

Through all this we get to know that Dr. Sarala is a nature lover and knows all the steps involved in farming.

She is currently practicing homeopathic medicine at Mysuru.

"Like father like daughter", Living the life envisioned by Dr. Khadar, she has imbibed the knowledge about Siridhanya and a simplistic living closer to nature thus closer to health. She is eager to educate people about all that she knows. She is educating people on healthy lifestyle by participating in the programs like Sirijeevan and Amrutha Ahara.

# For Millet Recipes



Millet Magic: <a href="https://bit.ly/MilletMagic">https://bit.ly/MilletMagic</a>
Dr Khadar Lifestyle: <a href="https://bit.ly/DRKVYT">https://bit.ly/DRKVYT</a>

			Nutri	tional co	onte:	nt in 10 Dr. Khada	Nutritional content in 100 grams of dry grains (Source: Dr. Khadar Valli, Mysore)	f dry g	rains			
Nutritional facts Name of the Grain	Niacin (B3) mg	Riboflavin (B2) mg	Thiamine (B1) mg	Carotene ug	Iron mg	Calcium g	Phosphorous g	Protein g	Minerals g	Carbohydrate g	Fiber g	Carbohydrate / Fiber Ratio
					а.	Positive Grains	Grains					
Foxtail Millet	7.0	0.11	0.59	32	6.3	0.03	0.29	12.3	3.3	9.09	8	75.7
Barnyard Millet	1.5	0.08	0.31	0	2.9	0.02	0.28	6.2	4.4	65.5	10	6.55
Kodo Millet	2.0	60'0	0.33	0	2.9	0.04	0.24	6.2	5.6	9.59	9.0	7.28
Little Millet	1.5	20.0	0:30	0	2.8	0.02	0.28 7.8d	1.7	1.5	65.5	9.8	6.68
<b>Browntop Millet</b>	18.5	0.027	3.2	0	20.65	0.01	ar L	11.5	4.21	69.37	12.5	5.54
					Healf	<b>Neutral Grains</b>	srains (3)					
Pearl Millet	2.3	0.25	0.33	132	8.0	0.05	0.35	11.6	2.3	67.1	1.2	55.91
Finger Millet	1.1	0.19	0.42	42	5.4	0.33	0.27	7.1	2.7	72.7	3.6	20.19
Proso Millet	2.3	0.18	0.20	0	5.9	0.01	0.33	12.5	1.9	68.9	2.2	31.31
Great Millet	1.8	0.13	0.37	47	4.1	0.03	0.28	10.4	1.6	72.4	1.3	55.69
Desi Corn	1.4	0.10	0.42	90	2.1	0.01	0.33	11.1	-	66.2	2.7	24.51
					Z	<b>Negative Grains</b>	Grains					
Wheat	2.0	0.17	0.35	64	5.3	0.05	0.32	11.8	1.5	76.2	1.2	63.50
Paddy Rice	1.2	90'0	90.0	0	1.0	0.01	0.11	6.9	9.0	79.0	0.2	395.0

### **Benefits of Positive Millets**



Foxtail Millet have a sweet, bitter taste.

This is a balanced food apart from having 8% of fiber. It has 12% of protein. It's a good food for diabetic patients. It reduces the cholesterol content in the body. It is rich in antioxidants. There is a lot of fiber, protein, calcium, iron, manganese, magnesium, phosphorus and vitamins and therefore they are good for children and pregnant women. This is right grain to get rid of the constipation that appears in women during pregnancy. When children suffer from high fever, sometimes they have seizures, which are

permanent, sometimes. But Foxtail millet has the capacity to drive away these seizures, weakness of the nerves. It acts like medicine for those who suffer from stomachache and burning sensation while urinating, diarrhea and lack of hunger. As it is rich in proteins and iron it is a good medicine for anemia. As there is a lot of fiber, it gets rid of constipation. Back in the villages, elders used to say from their experience that if you take foxtail millet gruel and take rest then we get rid of fever. Eating foxtail millet is good for girls who suffer from heart ailments, anemia, obesity, arthritis, bleeding and burns. Lung tissues get especially cleaned up hence Foxtail millet is base food for cancer of lungs. This is good food for getting rid of convulsions. Foxtail millet all is also useful to get rid of some kinds of skin diseases, mouth cancer, abdominal cancer, Parkinson's disease and asthma (along with Kodo millet).



Kodo Millet is sweet, bitter and acrid in taste.

It helps in purifying blood, improving resistance power and overcoming anemia and diabetes, constipation and good for sound sleep. Also, efficient functioning of bone marrow and to get rid of asthma and kidney problems and problems related to prostate, blood cancer and cancers of intestine, thyroid, throat, pancreas or liver. They have high nutritious value and therefore a good food for the children. There are plenty of vitamins and minerals in it. This is good for digestion. It has high antioxidant activity. It keeps sugar and cholesterol levels in blood in check. They provide

good energy to those who participate in sprint. If you take these along with other lentils like Bengal gram or cowpea then we get sufficient nutrients that are required for our body. As there is high fiber

content it is good for weight reduction. This is a good food to get relief from the pains caused by long-term diseases and to reduce swelling. Kodo millet is good food for the swelling of joints and for women, who suffer from irregular periods, diabetic patients and those who have weak eye nerves. The flour of Kodo millet is used to smear on swellings. It is also helpful for those diabetic patients who develop gangrene after getting injured on legs. They are also helpful for the recovery of patients who have suffered from dengue, typhoid or viral fevers and became weak.



Little Millet are sweet in taste. It helps in overcoming the problems of ovaries, sperm, PCOD and infertility. They help in curing the diseases of the reproductive systems in both males and females. This acts as medicine, if one gets burning sensation in the chest after taking food or gets sour belching or feels tightening of the stomach due to gastric problem etc. This is good for those suffering from sexually transmitted diseases, diarrhea and indigestion and to improve the sperm count in men and to solve the problems of periods in women. Because of the high fiber content, it is

also good for those who suffer from constipation. This provides relief to those who suffer from migraine. This is a nutritious food for those who suffer from heart problems obesity and joint pains. They also aid in cleaning up lymph nodal system and in the control of the cancer of brain, throat, blood, thyroid and pancreas.



Barnyard Millet are sweet in taste. This is good for thyroid and pancreas. They help in getting rid of diabetes and constipation as there is lot of fiber in this millet and in cleaning up liver, kidney, gallbladder and good for endocrinal glands. They also help in reducing jaundice and help in strengthening liver. After getting rid of cancer, jaundice they are also helpful in reducing the cancer of ovaries, uterus. The food prepared with this millet gives strength and is easily digestible. Therefore, in North India this is used during religious fasting. In Uttarakhand and Nepal pregnant women and neonatal women are

given food made of barnyard millet as this is rich in iron. They believe that anemia is reduced in neonatal women and they will have plenty of breast milk. This food maintains body temperature. It

improves the resistance capacity of the body. This is very good food for those who work for long hours in stationary position without much physical labor. The food made of this millet protects us from ulcerformation in small intestine and the cancer of large intestine liver and spleen



Browntop millet is one of the traditional crops. These grains have to be soaked in water for 6 to 8 hours before cooking. These are useful for the solving problems of ovaries, stomach, arthritis, B.P, thyroid, eye problems and obesity. Likewise, they are also useful to treat Fissures, ulcers, piles, fistula and the cancer of brain, blood, breast, bones, stomach, intestine and skin.

### Names of Positive Millets in other Languages

English	Hindi	Marathi	Tamil	Kannada	Telugu
Barnyard Millet	Sanwa	Millets Sta	Kuthiraivally	Oodhalu	Udhalu
Kodo Millet	Kodon	Kodro	Varagu	Arka	Arikelu
Little Millet	Kutki	Vari	Samai	Saame	Samulu
Foxtail Millet	Kakum	Rala	Tenai	Navane	Korra
Brown top Millet	Makra or Muradh	-	Palapul or Kula samai	Korale	Andu korralu

# Join Facebook



https://bit.ly/DrKhadarLifestyle

### **Daily Routine in Dr Khadar Lifestyle**

❖ Main motive of Dr. Khadar Lifestyle is to practice this moral statement:

"Sarve Janaaha Sukinobhavanthu" – meaning "Let every life form be happy in this world".

Being a part of a nature, we should live without harming and without burdening nature which will in turn make all living beings live happily.

- ❖ Wake up before sunrise and brush your teeth with activated charcoal powder. Once in a while brush your teeth with Neem stem or with Pongamia stem.
- ❖ After finishing your morning rituals, watch orange color Sun during sunrise for 10 mins and meditate another 10 mins in same Sunlight.
- ❖ Walk for minimum 75 minutes per day, duration of the walk is more important than how fast the walk is.
- Use normal or warm water for bath. Taking bath with hot water is not good.
- ❖ Prepare Kashaya with structured water (use palm jaggery if required), drink when it is warm. Drink 2-3 spoons of oil as per the protocol (as suggested for disease) with 30 mins gap after Kashaya is taken.
- Follow this lifestyle strictly.
- Stop consumption of paddy rice, wheat, non-vegetarian food, Maida (all-purpose flour), tea, coffee, sugar, animal-based milk (A1, A2), refined oils, dry fruits completely.

Whadar Life

- ❖ Having two meals a day is ideal after 40 years of age. One can consume fruits or buttermilk prepared from Desi cow milk or buttermilk prepared from plant-based milk (sesame, groundnut, coconut, pearl- millet, etc..).
- ❖ If time permits, walk for 30 to 45 mins in the evening and watch orange color Sun for 10 mins before sunset.
- One can consume same Kashaya which is taken the morning. Have dinner 30 mins after drinking Kashaya. Go to sleep 90 mins after finishing dinner.
- Make your sleeping room as dark as possible. Those who are using fan or AC, can keep one bucket full of water in the room for balancing moisture level. Do not allow any electronic gadgets like mobile, computer etc. in your sleeping room.
- Spend some time with nature between plants/trees daily. Make this as a habit for your children too.
- ❖ Talk with your co-passenger while travelling. Learn new subject which you do not know. Share the knowledge which you have.
- Reserve at least 30 minutes a day for helping others.

"Human race has to move from an economic model, which is a consuming culture, to an ecological model which is a conserving culture."

-Dr. Khadar Valli

# Food dos & don'ts

	Do's (√)	Don'ts ( <b>X</b> )
Grains	All positive millets  Healthy people can take Neutral millets like Finger millet, Pearl millet, Sorghum, Desi corn.  Non-GMO pulses	All kinds of Rice varieties, wheat varieties, Soya beans, Sweet corn.
Oils	Sesame , Safflower, Niger seed, Ground nut, Mustard, Coconut oils made with Bull driven Ghana's.	All Machine processed oils and Refined oils.
Ghee	Ghee which is prepared from Desi cow curd.	All types of Ghee which are sold in market
Salt	Use Sea salt for normal cooking, for special cooking use Rock salt and Black salt	All Industrial salts, lodized salts and free flowing salt
Sweeteners	Palm jaggery - Toddy palm jaggery, Fish tail palm jaggery, Silver date palm jaggery, Coconut palm jaggery.	Sugar cane jaggery ( Even Organic ), Sugar, Honey which is sold in Market, All artificial sweeteners.
Fruits, Dry fruits	All seasonal, locally grown fruits like Papaya, Guava, Mango, Banana, Custard apple, Black plum, Chikoo, Passion fruit etc.	Fruits those are grown in non-seasons and in artificial environments (hydroponics etc), Dry fruits, Dates, all Imported fruits.
Vegetables	All different types of locally grown, organic vegetables and leafy vegetables.	Imported vegetables, and all GMO vegetable varieties
Snacks	All Snacks which are made with millets, coconut laddu, palm jaggery laddu, peanut laddu made with palm jaggery, Sprouts etc.	All Bakery items, chocolates, Noodles, processed foods, Ice-creams, Foods which are prepared with Maida, Semolina, vermicelli etc.
Drinks	Coconut water, Milk which is prepared from Finger millet, sesame, Ground nut and buttermilk from all plant-based milk curd, desi cow curd etc.	Cool drinks, all health drinks like Horlicks, Pediasure etc.

"Making machines and missiles will not bring Joy and Peace to the planet...

**But Growing TREES & MILLETS will...!"** 

-Dr. Khadar Vali

# **Special Instructions**

- ❖ Any kind of meat (non-veg) is not the food of human beings.
  - o Ex: Chicken, sheep meat, beef, pork, meat of all kinds of fishes, eggs etc.
- Smoking and alcohol consumption is strictly prohibited.
- Use structured water (copper rested water) for cooking, drinking and for preparing all kinds of food.
- One should not use water from plastic bottle or plastic can.

### Beware of Food

- Stay away from paddy rice, sugar, maida (all-purpose flour), wheat which will be main culprit for causing lifestyle diseases like diabetes condition by reducing insulin production, blood pressure condition by thickening the blood.
- Non-vegetarian food is not food of human beings. Meat production is the main culprit for producing diseases like bird flu, swine flu, dengue fever etc.
- Let us stop doing the same mistake which has been done by human beings from last 100 years.
- ❖ If you wish that your children suffer from diabetes at the age of 15-20, then you can feed them noodles often.
- If you want to see your future generations with bald head, then make them to drink water from plastic bottles.

# Ample health benefits from Siridhanyas

- "Constipation is the mother of all diseases". Consume Siridhanyas for overcoming this condition as they are very rich in fiber.
- ❖ There is a big buzz of commercialization behind paddy rice, wheat and soya. Because of this so many desi breeds of grains have been destroyed and being destroyed. Now it is necessary to bring these grains (especially Siridhanyas) back to use.
- ❖ In modern farming practices of monoculture, use lots of water, chemical fertilizers and invite more insect pests which further lead to use of more chemical pesticides. These practices are converting the food into poison which in turn cause lot of modern health diseases. How to overcome this? Siridhanyas are the only way out is this situation.
- \* "You can keep cancer away from you by consuming Siridhanya"

# "Consume lifesaving Siridhanyas (Positive millets) and lead a healthy and satisfactory life."

-Dr Khadar Valli

# **Ambali - An ELIXIR to Mankind**

### Ambali is an elixir for humans health, says by Dr. Khadar Valli.

Off late everyone seems to have macro & micronutrient deficiencies like Vitamin B12 deficiency - one of the reasons being the lack of a good colony of pro-biotic bacteria in the gut.

A simple solution is to consume fermented porridge regularly & here is the recipe on how to prepare Fermented Millet Porridge / Ambali / Khameer.

If you are suffering from any serious chronic health condition, eating fermented porridge / ambali / Khameer for all 3 meals for 6 - 9 weeks will help you to speed up your recovery.

If you are just beginning your millet journey, this would be the best way to start.





### Strict rules to follow to prepare Ambali for best health benefits:

- Use structured water for soaking and cooking.
- Soak the millets for 6 to 8 hours.
- 6 to 10 glasses of water for 1 glass of millets.
- ❖ Do not add the salt or any other ingredients while preparing. It kills the good bacteria and fermentation process will not happen properly.
- Once cooked and before leaving for fermentation process, tie or cover it with cotton or Khadi cloth as shown in the above picture.

# Ambali Preparation Videos

You Tube

English: http://bit.ly/Ambali-English
Hindi: http://bit.ly/Ambali-Hindi

Kannada: http://bit.ly/Ambali-Kannada Telugu: http://bit.ly/Ambali-Telugu

### Various Health issues - Remedies

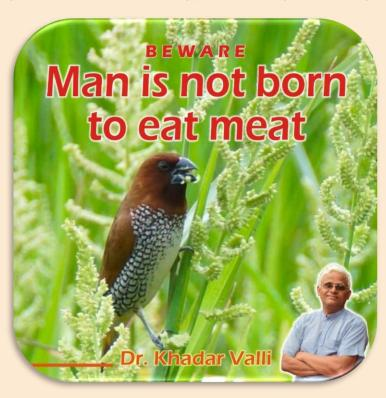
**Special Note:** When any health issue is exacerbated, it is more effective to consume Siridhanyas in the form of Ambali (fermented gruel) for the first 6 to 9 weeks of starting any protocol.

Consume all 5 different types of Siridhanyas and minimum 3 types of Kashaya as per the protocol, each type of Kashaya to be taken for 1 week.

**How to prepare Kashaya**: Add leaves (1/2 fistful of small leaves or 3-4 of bigger leaves) or other ingredients to 200 ml of water, boil for 4-5 mins and filter. Drink when it is warm (add palm jaggery if required).

# You Tube https://youtu.be/NQZTuH49zrM

- 1) Eat one dry roasted sesame laddu made with palm jaggery once in a week. Diabetic patients with HbA1c less than 8 can also eat sesame laddu with palm jaggery. Diabetic patients with HbA1c more than 8 can eat plain sesame laddu or they can include sesame seeds in their food.
- 2) Walk well. How long you walk (75 minutes) is more important than how fast you walk.
- 3) Follow the daily routine suggested by Dr. Khadar strictly.
- 4) Do not stop your regular medicine suddenly. Reduce your medicines gradually step by step as and when your health condition is getting better after following this lifestyle.
- 5) This is not a diet plan, rather it is a food habit and lifestyle.
- 6) Please note that by changing our food and food habit, we can bring back our health to normal.
- 7) If anyone has 3-4 diseases, drink kashaya and Siridhanya as per the protocol for the disease which is more severe.
- 8) If same family has patients of different diseases like thyroid, diabetes, cancer etc., then kashaya to be consumed by each patient as per their protocol strictly. They all can consume same Siridhanya meals and switch each type of Siridhanya after 2 days.



	Health issue	Decoctions	Millets
1	Dialysis	Nyctanthes arbor-tristis, Coriander, Bryophyllum pinnatum, Banana stem (organic) Boerhavia diffusa, Abutilon indicum	Little millet - 3 days Kodo millet - 3 days Barnyard millet - 3 days Foxtail millet - 1 day
2	Albumin Urea	Consume all above decoctions one week each and repeat the cycle	Brown top millet - 1 day
3	Gout		Best way to consume millets in the form of Fermented porridge
4	Uric acid		for 9 weeks (For Dialysis patients)
5	Urethral structure		
6	Diabetes	Tinospora cordifolia, jamun leaves, Ivy gourd leaves, Mint, Drumstick leaves, Abutilon indicum, Fenugreek leaves, Coriander leaves  Consume all above decoctions one week each and repeat the cycle	Little millet - 2 days Kodo millet - 2 days Barnyard millet - 2 days Foxtail millet - 2 days Brown top millet - 2 days
7	Thyroid	Drumstick leaves, Tender tamarind leaves, Betel leaves (Remove the petiole), Pongamia pinnata,	Little millet - 3 days Kodo millet - 1 days
8	P.C.O.D	Roselle, Abutilon indicum, Tinospora cordifolia	Barnyard millet - 1 day Foxtail millet - 1 day
9	Hormonal Imbalance	Consume all above decoctions one week each and repeat the cycle	Brown top millet - 1 day
10	Endometriosis Fibroid/ Fibro adenoma	Oils: (At least 3 types of oils) Coconut oil/ Safflower oil/ seed oil.  Consume all above mentioned oils one week each and spoons of oil and maintain gap of 30 mins between oils Source of oils should be strictly from bull driven wooden Oils should be stored in glass or porcelain containers.	repeat the cycle. Take 2 to 3 and decoctions.
12	B.P	Holy basil, Aegle marmelos, Coriander, Sarpagandha, Opuntia dilleni, Abutilon indicum leaves, Tinospora	Little millet - 2 days Kodo millet - 2 days
13	Heart related	cordifolia	Barnyard millet - 2 days Foxtail millet - 2 days
14	Cholesterol Triglycerides	Consume all above decoctions one week each and repeat the cycle	Brown top millet - 2 days
16	Angina Pectoris	Juices: Salad cucumber/ Bottle gourd/ Ash gourd.	
		Consume above mentioned juices one week each and Juices should be taken on empty stomach and maintain and juices.	

"I do not drink coffee and tea. So I am fighting Global Warming"
-Dr Khadar Valli

	Health issue	Decoctions	Millets
17	Obesity / Weight loss Hernia	Peepal, Betel leaves (Remove the petiole), Cumin seeds, Bermuda grass, Wild date palm leaves, organic turmeric powder or turmeric bulb.  Consume all above decoctions one week each and repeat the cycle	Little millet - 3 days Kodo millet - 3 days Barnyard millet - 1 day Foxtail millet - 1 day Brown top millet - 1 day
19	Weight gain (Underweight)	Mustard seeds, Fenugreek seeds, Cumin seeds, Banana stem, Abutilon indicum  Consume all above decoctions one week each and repeat the cycle	Little millet - 3 days Kodo millet - 3 days Barnyard millet - 1 day Foxtail millet - 1 day Brown top millet - 1 day
		Oils: Safflower oil/ Niger seed oil/ Peanut oil  Consume all above mentioned oils one week each and spoons of oil and maintain gap of 30 mins between oils  Source of oils should be strictly from bull driven wooden Oils should be stored in glass or porcelain containers.	and decoctions

Healthy people can take Proso millet 1-day, Great millet 1-day along with positive grains.

Sprouted legumes such as green gram, Bengal gram, cowpea, groundnuts should be taken each variety per week. Sprouts should first be steamed for 4to7minutes and then be tempered.

Just two tea spoonsful of one type of steamed and tempered sprouts should be taken once a week along with one teaspoon of fenugreek/methi sprouts.

That means every week the type of legume used for sprouting changes, but fenugreek seed sprouts remains constant.

20 21 22 23	Asthma T.B. Pneumonia Sinusitis Respiratory related issues	Organic turmeric powder or turmeric root, Organic ginger, Ruta graveolens, Neem, Curry leaves, Bermuda grass, Abutilon indicum, Tinospora cordifolia, Japanese Mugwort leaves  Consume all above decoctions one week each and repeat the cycle	Foxtail millet Brown top millet Barnyard millet Kodo millet Little millet	<ul><li>2 days</li><li>2 days</li><li>1 day</li><li>1 day</li><li>1 day</li></ul>
24	Gastric Problems Acidity	Betel leaves (Remove the petiole), Fenugreek leaves, Pongamia pinnata leaves, Cumin seeds, Senna leaves, Abutilon indicum  Consume all above decoctions one week each and	Foxtail millet Brown top millet Barnyard millet Kodo millet Little millet	<ul><li>2 days</li><li>2 days</li><li>2 days</li><li>2 days</li><li>2 days</li><li>2 days</li></ul>
26	GERD (Gastro esophageal reflex disease)/ Acid	repeat the cycle	The best way to comillets in the form porridge for 5 to 6	onsume of fermented

	Health issue	Decoctions	Millets
27 28 29 30	Parkinson's Alzheimer's Fits Paralysis	Guava leaves, Nyctanthes arbor-tristis, Peepal, Ruta graveolens, Neem, Cinnamon sticks, Organic turmeric powder or turmeric bulb, Abutilon indicum leaves  Consume all above decoctions one week each and repeat the cycle  Oils: Niger seed oil/ Coconut oil/ Peanut oil/ Safflower of	Foxtail millet - 3 days Brown top millet - 3 days Barnyard millet - 1 day Kodo millet - 1 day Little millet - 1 day
		Consume all above mentioned oils one week each and spoons of oil and maintain gap of 30 mins between oils Source of oils should be strictly from bull driven wooden Oils should be stored in glass or porcelain containers.	repeat the cycle. Take 2 to 3 and decoctions
31 32 33	Kidney stones Gall bladder stones Pancreas stones	Coriander leaves, Boerhavia diffusa, Bryophyllum pinnatum, Banana stem, Pongamia pinnata, Abutilon indicum  Consume all above decoctions one week each and repeat the cycle  Oils: Niger seed oil/ Coconut oil  Consume all above mentioned oils one week each and spoons of oil and maintain gap of 30 mins between oils  Source of oils should be strictly from bull driven wooden Oils should be stored in glass or porcelain containers.	and decoctions
34 35	Eye problems Glaucoma	Dill weed leaves, Drumstick leaves, Mint leaves, Curry leaves, Betel leaves (Remove the petiole), Ruta graveolens  Consume all above decoctions one week each and repeat the cycle  Juices: Carrot/ Knol khol/ Radish (Can take with lemon pepper powder)  Consume above mentioned juices one week each and Juices should be taken on empty stomach and maintain and juices.  Plant based Milk: Take weekly 2 days coconut milk, 2 millet milk.  Daily see orange colour sun during sunrise and sunset to	repeat the cycle for 9 weeks. gap 30 mins between decoctions days sesame milk, 2 days pearl

Roselle decoction is very good for women related health problems

	Health issue	Decoctions	Millets
36 37 38 39	Liver Cleaning Kidney Cleaning Pancreas Hepatitis A and B	Ruta graveolens, Fenugreek seeds or leaves, Bryophyllum pinnatum, Boerhavia diffusa, Phyllanthus niruri, Abutilon indicum  Consume all above decoctions one week each and repeat the cycle	Barnyard millet - 3 days Kodo millet - 1 day Little millet - 1 day Foxtail millet - 1 day Brown top millet - 1 day
40 41 42 43 44	Nerve problems  Vertigo and Migraine  Sweat in Palms/ Sweat in Foot soles  Snoring  Stammering	Bermuda grass, Guava leaves, Nyctanthes arbortristis, Ruta graveolens, Organic turmeric powder or turmeric bulb, Abutilon indicum  Consume all above decoctions one week each and repeat the cycle	Foxtail millet - 3 days Brown top millet - 3 days Barnyard millet - 1 day Kodo millet - 1 day Little millet - 1 day
44	Hearing Problems	I/ Sesame oil/ Niger seed oil	

Oils: Coconut oil/ Sesame oil/ Niger seed oil

and juices.

Consume all above mentioned oils one week each and repeat the cycle. Take 2 to 3 spoons of oil and maintain gap of 30 mins between oils and decoctions

Source of oils should be strictly from bull driven wooden Ghana's Oils should be stored in glass or porcelain containers.

### Migraine:

Take a spoon of sesame seeds and fry them on a small flame, until the sesame seeds pop(sound) and change color, on the iron pan. Let them cool down. Chew them till you feel oil in the mouth and then drink a glass of water. Do this on empty stomach for 21 days.

If you still feel that you did not get relief from migraine, give a gap of 15 days and then do the protocol again for 21 days. This cycle should be repeated until the migraine is gone.

	again for 21 day	s. This cycle should be repeated until the migraine is gon	e.
45 46 47	Tachy cardia  After Heart attack  Hole in the	Coriander leaves, Holy basil, Betel leaves (Remove the petiole), Mint, Tinospora cordifolia, Abutilon indicum  Consume all above decoctions one week each and repeat the cycle	Little millet - 2 days Kodo millet - 2 days Barnyard millet - 1 day Foxtail millet - 1 day Brown top millet - 1 day
	Heart		The best way to consume millets in the form of fermented porridge for 5 to 6 weeks
		Juices: Salad cucumber/ Bottle gourd/ Ash gourd.  Consume above mentioned juices one week each and	repeat the cycle for 9 weeks.

Dr Khadar LifeStyle 17

Juices should be taken on empty stomach and maintain gap 30mins between decoctions

	Health issue	Decoctions	Millets
48 49 50	C4, C5 L4, L5 Sciatica	Curry leaves, Nyctanthes arbor-tristis, Guava leaves, Abutilon indicum, Pongamia pinnata, Tender tamarind leaves  Consume all above decoctions one week each and repeat the cycle	Foxtail millet - 3 days Brown top millet - 3 days Barnyard millet - 1 day Kodo millet - 1 day Little millet - 1 day  Take weekly one sesame laddu made with palm jaggery
51 52 53	Varicose veins Varicocele Hydrocele	Aegle marmelos, Ivy gourd leaves, Nyctanthes arbortristis leaves, papaya leaves, Curry leaves  Consume all above decoctions one week each and repeat the cycle	Little millet - 3 days Kodo millet - 3 days Barnyard millet - 1 day Foxtail millet - 1 day Brown top millet - 1 day
		Juices: Tomato / Ivy gourd / Capsicum  Consume above mentioned juices one week each and Juices should be taken on empty stomach and maintain and juices.  Apply tomato juice on varicose veins and wash it after s Hamamelis Virginica.	gap 30mins between decoctions
54 55	Platelets Increase Dengue fever	Nyctanthes arbor-tristis, Papaya leaves, Curry leaves, Drumstick leaves, Holy basil, Tinospora cordifolia, Tender tamarind leaves, Aegle marmelos  Consume all above decoctions one week each and repeat the cycle	Little millet - 2 days Kodo millet - 2 days Barnyard millet - 1 day Foxtail millet - 1 day Brown top millet - 1 day
56 57	Platelets decrease WBC decrease	Nyctanthes arbor-tristis, Papaya leaves, Holy basil, Bermuda grass, Wild date palm, Sambar onion, Drumstick leaves, Tender tamarind leaves	Little millet - 2 days Kodo millet - 2 days Barnyard millet - 2 days Foxtail millet - 2 days Brown top millet - 2 days
58 59	Infertility  Low Sperm count	Tender tamarind, Drumstick leaves, Peepal leaves, Neem leaves, betel leaves (Remove the petiole), Abutilon indicum, Mango leaves  Consume all above decoctions one week each and repeat the cycle	Little millet - 3 days Kodo millet - 1 day Barnyard millet - 1 day Foxtail millet - 1 day Brown top millet - 1 day
		Oils: Coconut oil / Safflower oil / Niger seed oil  Consume all above mentioned oils one week each and spoons of oil and maintain gap of 30 mins between oils  Source of oils should be strictly from bull driven wooden Oils should be stored in glass or porcelain containers.	and decoctions

	Health issue	Decoctions	Millets
60 61 62 63	Constipation Piles Fistula Fissures	Pongamia pinnata, Senna, Roselle, Fenugreek leaves, Coriander leaves, Banana stem  Consume all above decoctions one week each and repeat the cycle	Foxtail millet - 3 days Brown top millet - 3 days Barnyard millet - 1 day Kodo millet - 1 day Little millet - 1 day
			The best way to consume millets in the form of fermented porridge for 5 to 6 weeks
64 65	Urine infection Prostate (Men)	Bryophyllum pinnatum, Coriander leaves, Mint, Boerhavia diffusa, Drumstick leaves, Ruta graveolens, Dillweed leaves, Banana stem.	Little millet - 3 days Kodo millet - 1 day Barnyard millet - 1 day Foxtail millet - 1 day Brown top millet - 1 day
		Using of structured water for cooking and drinking is made a structured water for cooking and drinking is made a structured water for cooking and drinking is made a structure water, and lemon water gourd/ Salad cucumber juice. One can also take Banana in the morning and evening.  After urination clean that part with Sour buttermilk. After water. This has to be done for a week.	ks very well on this issue. Take  C. One can take Bottle gourd/ Ash a stem decoction with outer layer
66	HIV	Wild date palm leaves, Bermuda grass, Tinospora cordifolia, Pongamia pinnata, Aegle marmelos, Phyllanthus niruri leaves  Consume all above decoctions one week each and repeat the cycle	Kodo millet - 3 days Little millet - 1 day Barnyard millet - 1 day Foxtail millet - 1 day Brown top millet - 1 day  The best way to consume millets in the form of fermented porridge for 5 to 6 weeks
		Oils: Coconut oil / Niger seed oil / Peanut oil  Consume all above mentioned oils one week each and spoons of oil and maintain gap of 30 mins between oils  Source of oils should be strictly from bull driven wooden Oils should be stored in glass or porcelain containers.	repeat the cycle. Take 2 to 3 and decoction.

"From Nature Arises Forest,

From Forest Comes Agriculture,
From Agriculture Grows Food,
From Food Comes Health,
From Health Raises Civil Society."

-Dr. Khadar Valli

	Health issue	Decoctions	Millets
67 68 69	Skin problems Psoriasis Eczema dry/ weeping	Aloe vera, Centella asiatica, Mint, coriander, Dill weed, Abutilon indicum  Consume all above decoctions one week each and repeat the cycle	Foxtail millet - 3 days Brown top millet - 3 days Barnyard millet - 1 day Kodo millet - 1 day Little millet - 1 day
70 71 72 73 74 75	Vitiligo Ichthyosis Bald Head Alopecia Areta/ Alopecia Totallis  E.S.R Urticaria	Oils: Sesame oil / Coconut oil / Safflower oil  Consume all above mentioned oils one week each and respons of oil and maintain gap of 30 mins between oils a Source of oils should be strictly from bull driven wooden oils should be stored in glass or porcelain containers.  Daily Night apply Sesame Oil to the affected area.  Nyctanthes arbor-tristis, Papaya leaves, Curry leaves, Abutilon indicum, Banana stem, Sambar onion, Fenugreek leaves  Consume all above decoctions one week each and repeat the cycle  Juices: Take the below juices for 21 days give one-weel	Kodo millet - 3 days Little millet - 3 days Barnyard millet - 1 day Foxtail millet - 1 day Brown top millet - 1 day
		the juices.  Morning:- (1 hour Before Breakfast)  Carrot - 25 gm Beetroot - 25 gm Guava / Gooseberry - 5 g  Grind all above mixture and add 200 ml water to prepare  Evening:- (1 hour Before Dinner)  20 Curry leaves ( Grinded )  Soak these in Butter milk for 30 mins and Consume.	Juice.
76 77 78	I.B.S Colitis Crohn's disease	Pongamia pinnata, Senna, Castor leaves, Fenugreek leaves, Banana stem  Consume all above decoctions one week each and repeat the cycle	Foxtail millet - 3 days Brown top millet - 3 days Barnyard millet - 1 day Kodo millet - 1 day Little millet - 1 day  The best way to consume millets in the form of fermented porridge for 5 to 6 weeks

	Health issue	Decoctions	Millets		
79	Anemia	Nyctanthes arbor-tristis, Papaya leaves, Curry leaves, Fenugreek leaves  Consume all above decoctions one week each and repeat the cycle	Kodo millet - 3 days Little millet - 3 days Barnyard millet - 1 day Foxtail millet - 1 day Brown top millet - 1 day		
Juices: Take the below juices for 21 days give one-week gap and age the juices.  Morning: (1 hour Before Breakfast)  Carrot - 25 gm Beetroot - 25 gm Guava / Gooseberry - 5 gm  Grind all above mixture and add 200 ml water to prepare Juice.  Evening: (1 hour Before Dinner) 20 Curry leaves ( Grinded )					
80 81 82	Dental problems Gum problems Bleeding gums	Soak these in Butter milk for 30 mins and Consume.  Wild date palm leaves, Tender tamarind leaves, Pongamia pinnata, Organic turmeric powder or Bulb, Peepal  Consume all above decoctions one week each and repeat the cycle	Kodo millet - 3 days Little millet - 3 days Barnyard millet - 1 day Foxtail millet - 1 day Brown top millet - 1 day		
	Stop using tooth	tooth paste and clean the teeth and gums with activated charcoal powder by using fingers.			
83 84	Gums pain Dental pain	Guava leaves, Cloves, Chamomile leaves, Pongamia pinnata leaves, Tridax procumbens leaves  Consume all above decoctions one week each and repeat the cycle	Kodo millet - 3 days Little millet - 3 days Barnyard millet - 1 day Foxtail millet - 1 day Brown top millet - 1 day		
	Stop using tooth paste and clean the teeth and gums with activated charcoal powder by using fingers.				
85	Chikungunya  Bermuda grass, Ruta graveolens, Chamomile leaves, Guava leaves, Nyctanthes arbor-tristis, Abutilon indicum, Chrysanthemum leaves ( home grown)  Consume all above decoctions one week each and repeat the cycle  Foxtail millet Brown top millet Kodo millet Kodo millet Little millet		Brown top millet - 3 days Barnyard millet - 1 day Kodo millet - 1 day		

To reduce excess body heat, drink Fenugreek, Bermuda grass and Pongamia decoctions each one for a week for about 3 months

	Health issue	Decoctions		Millets	
86	Lupus, S.L.E	ld date palm leaves, Aegle marmelos, Pongamia nata, Abutilon indicum  nsume all above decoctions one week each and peat the cycle		Foxtail millet - 3 days Brown top millet - 3 days Barnyard millet - 1 day Kodo millet - 1 day Little millet - 1 day  The best way to consume millets in the form of fermented porridge for 5 to 6 weeks	
		Oils: Coconut oil/ Safflower oil / Niger seed oil.  Consume all above mentioned oils one week each and repeat the cycle. Take 2 to 3 spoons of oil and maintain gap of 30 mins between oils and decoctions  Source of oils should be strictly from bull driven wooden Ghana's Oils should be stored in glass or porcelain containers.			
87	H1 N1	Peepal, Nyctanthes arbor-tristis , Holy basil		Millet Porridge : 10 days	
88	H5 N1	V 1/20101 11/10/6/		Kodo millet – 1 day Little millet – 1 day	
90	Joint Swellings / Joint pains Arthritis	The state of the s		Brown top millet - 3 days Barnyard millet - 1 day Kodo millet - 1 day	
		Apply Sesame Oil to the body and massage well. Try to walk as long as possible at a stretch either during sunrise or sunset.			
91.	Rheumatoid Arthritis	Silver date palm leaves, Pongamia pinnata leaves, Nyctanthes arbor-tristis leaves, Coriander leaves, Bermuda grass, Guava leaves, Roselle  Consume all above decoctions one week each and repeat the cycle  Foxtail millet - 3 days Brown top millet - 3 days Barnyard millet - 1 day Kodo millet - 1 day Little millet - 1 day		millet - 3 days millet - 1 day et - 1 day	
		Apply Sesame Oil to the body and massage well. Try to walk as long as possible at a stretch either during sunrise or sunset.			

# Common problems

Diarrhoea – Fenugreek Seeds, Pongamia pinnata Leaves, Senna Leaves

Indigestion – Fenugreek Leaves, Cumin Seeds, Betel Leaves (remove the petiole)

Vomitings - Carom Seeds, Holy Basil (Tulsi) Leaves

**Bad Breath** – Mustard Seeds, Pongamia pinnata Leaves, Betel Leaves (remove the petiole )

	Health issue	Decoctions	Millets	
92	Viral fevers:  Malaria  Typhoid	Morning and Evening:  Tinospora cordifolia - 1 day Ruta graveolens - 1 day Nyctanthes arbor- tristis - 1 day Japanese mugwort - 1 day ( Repeat the cycle )	Ambali / Gruel of Kodo and Little millets should be taken on alternative days for ten days.	
93 94 95	Fatty liver Spleen Pancreatitis	Ruta graveolens, Mint leaves, Aegle marmelos, Betel leaves (Remove the petiole), Abutilon indicum  Consume all above decoctions one week each and repeat the cycle	Kodo millet - 3 days Little millet - 3 days Barnyard millet - 3 days Foxtail millet - 1 day Brown top millet - 1 day	
		Oils: Coconut oil / Safflower oil / Niger seed oil  Consume all above mentioned oils one week each and spoons of oil and maintain gap of 30 mins between oils  Source of oils should be strictly from bull driven wooder Oils should be stored in glass or porcelain containers.	s and decoctions	
96	Differently abled Autism Cerebral palsy Polio Physically disabled	Aegle marmelos, Bermuda grass, Pongamia pinnata, Banana stem, Guava leaves  Consume all above decoctions one week each and repeat the cycle	Foxtail millet - 2 days Brown top millet - 2 days Barnyard millet - 2 days Kodo millet - 2 days Little millet - 2 days Little millet - 2 days  The best way to consume millets in the form of fermented porridge for 5 to 6 weeks	
	A.D.H.D	Oils: Coconut oil / Sesame oil / Niger seed oil / Safflow Consume all above mentioned oils one week each and spoons of oil and maintain gap of 30 mins between oils Source of oils should be strictly from bull driven wooder Oils should be stored in glass or porcelain containers.	repeat the cycle. Take 2 to 3 and decoctions	
98	During Pregnancy	Chrysanthemum leaves, Abutilon indicum, Betel leaves (Remove the petiole), Roselle, Lemon grass, Mint leaves  Consume all above decoctions one week each and repeat the cycle	Foxtail millet - 2 days Brown top millet - 2 days Barnyard millet - 2 days Kodo millet - 2 days Little millet - 2 days	

"Any Science is not against life, If so it is no Science at all"
-Dr. Khadar Valli

	Health issue	Decoctions		Millets
99	Lipoma	Wild Date, Giloy,Castor Oil Leaves,Banana Stem, Boerhavia diffusa  Consume all above decoctions one week each and repeat the cycle		Barnyard millet - 2 days Kodo millet - 2 days Foxtail millet - 1 day Browntop millet - 1 day Little millet - 1 day  The best way to consume millets in the form of fermented porridge for 5 to 6 weeks
		Oils: Gound nut / Safflower oil / Niger seed oil.  Consume all above mentioned oils one week each and repeat the cycle. Take 2 to 3 spoons of oil and maintain gap of 30 mins between oils and decoctions  Source of oils should be strictly from bull driven wooden Ghana's Oils should be stored in glass or porcelain containers.		
100	Accident/ Ligament tear/Bone fracture:	Consume all above decoctions one week each and repeat the cycle  Brown top millet - 3 da Barnyard millet - 1 da Kodo millet - 1 da		Brown top millet - 3 days Barnyard millet - 1 day Kodo millet - 1 day
101	Gangrene	leaves, Coriander leaves, Nyctanthes Arbor leaves  Consume all above decoctions one week each and repeat the cycle  Little millet - 3 day  Foxtail millet - 1 day  Brown top millet - 1 day  Barnyard millet - 1 day		Little millet - 3 days Foxtail millet - 1 day Brown top millet - 1 day Barnyard millet - 1 day
		Use the leaves of Chrysanthemum and Marigold home grown only.  Take weekly one sesame laddu which is made up of palm jaggery  Walking is mandatory.		
102.	Auto immune diseases			millet - 3 days millet - 1 day et - 1 day
		Oils: Coconut oil /Safflower oil /Niger seed oil  Consume all above mentioned oils one week each and repeat the cycle. Take 2 to 3 spoons of oil and maintain gap of 30 mins between oils and decoctions  Source of oils should be strictly from bull driven wooden Ghana's Oils should be stored in glass or porcelain containers.		and decoctions

	Health issue	Decoctions	Millets	
103	After Pregnancy	Chrysanthemum leaves, Lemon grass, Mint leaves, Roselle leaves  Consume all above decoctions one week each and repeat the cycle  Little millet - 3 days Kodo millet - 1 day Barnyard millet - 1 day Foxtail millet - 1 day Brown top millet - 1 day		
Take pearl millet daily a Use Asafetida, garlic in Remove the peel of the		Take kashayams leaves one week each and repeat.  Take pearl millet daily at least in one meal  Use Asafetida, garlic in pickles, dal and in curries.  Remove the peel of the castor seeds and use it in curri  Take Kenaf leaves chutney, kenaf leaf dal and you car	,	

# Saptapatra kashayams for Increasing the Immunity

1. Bermuda grass 2. Holy basil 3. Giloy 4. Bael 5. Pongamia 6. Neem 7. Peepal.

Take each type of leaves for 4 days
(Repeat the cycle for every 4 months)



# Saptapatra kashayams YouTube playlist



http://bit.ly/Saptapatra-English

# Special Diseases Protocols

	Health issue	Decoctions	Millets
104	Motor Neuron diseases  Organic turmeric powder or turmeric bulb, Aegle marmelos, Ruta graveolens, Bermuda grass, Nyctanthes arbor-tristis, Betel leaves (Remove the petiole)  Consume all above decoctions one week each and repeat the cycle		Foxtail millet - 3 days Brown top millet - 3 days Little millet - 1 day Barnyard millet - 1 day Kodo millet - 1 day  The best way to consume millets in the form of fermented porridge for 5 to 6 weeks
		Oils: Coconut oil / Sesame oil / Niger seed oil  Consume all above mentioned oils one week each and spoons of oil and maintain gap of 30 mins between oils  Source of oils should be strictly from bull driven wooder Oils should be stored in glass or porcelain containers.	and decoctions
105	Muscular Dystrophy	Abutilon indicum, Organic turmeric powder or turmeric bulb, Ruta graveolens, Bermuda grass, Guava, Nyctanthes arbor-tristis  Consume all above decoctions one week each and repeat the cycle	Foxtail millet - 2 days Brown top millet - 2 days Barnyard millet - 1 day Kodo millet - 1 day Little millet - 1 day  The best way to consume millets in the form of fermented porridge for 5 to 6 weeks
		Oils: Niger seed oil / Coconut oil / Sesame oil  Consume all above mentioned oils one week each and spoons of oil and maintain gap of 30 mins between oils  Source of oils should be strictly from bull driven wooder Oils should be stored in glass or porcelain containers.	and decoctions
106	Scleroderma	Wild date palm leaves, Centella asiatica, Bermuda grass, Nyctanthes arbor-tristis, Guava leaves.  Consume all above decoctions one week each and repeat the cycle  Foxtail millet Brown top millet Barnyard millet Kodo millet Little millet -	
		Oils: Coconut oil / Sesame oil / Peanut oil  Consume all above mentioned oils one week each and spoons of oil and maintain gap of 30 mins between oils  Source of oils should be strictly from bull driven wooder Oils should be stored in glass or porcelain containers.	and decoctions

	Health issue	Decoctions	Millets	
107	Multiple Sclerosis	Roselle, Aegle marmelos, Wild date palm leaves, Nyctanthes arbor-tristis, Bermuda grass  Consume all above decoctions one week each and repeat the cycle	Foxtail millet - 2 days Brown top millet - 2 days Barnyard millet - 2 days Kodo millet - 2 days Little millet - 2 days	
		Oils: Coconut oil / Sesame oil / Safflower oil  Consume all above mentioned oils one week each and repeat the cycle. Take 2 to 3 spoons of oil and maintain gap of 30 mins between oils and decoctions  Source of oils should be strictly from bull driven wooden Ghana's Oils should be stored in glass or porcelain containers.		
108	Ankylosing Spondylitis	Mango leaves - 1 week Banyan leaves - 1 week Lemon grass - 1 week Holy basil - 1 week	Foxtail millet - 2 days Brown top millet - 2 days Barnyard millet - 2 days Kodo millet - 2 days Little millet - 2 days	
		Oils: Safflower / Niger seed oil / Peanut oil  Consume all above mentioned oils one week each and spoons of oil and maintain gap of 30 mins between oils  Source of oils should be strictly from bull driven wooden Oils should be stored in glass or porcelain containers.	and decoctions	
109	Myasthenia Gravis	Wild date palm leaves, Bermuda grass, Drumstick leaves, Curry leaves, Tender tamarind leaves  Consume all above decoctions one week each and repeat the cycle	Foxtail millet - 2 days Brown top millet - 2 days Barnyard millet - 2 days Kodo millet - 2 days Little millet - 2 days	
		Oils: Sesame oil / Coconut oil / Niger seed oil  Consume all above mentioned oils one week each and spoons of oil and maintain gap of 30 mins between oils  Source of oils should be strictly from bull driven wooden Oils should be stored in glass or porcelain containers.	and decoctions	

# "Non-Violence should be the essence of human existence"

--Dr. Khadar Valli

## Mental illness, Insomnia, Anxiety, Fear, Mood swings

Decoctions	Millets
Curry leaves, Organic Banana Stem, Organic turmeric, Cinnamon, Ruta graveolens leaves  Consume all above decoctions one week each and repeat the cycle	Foxtail millet - 2 days Kodo millet - 2 days Barnyard millet - 1 day Browntop millet - 1 day Little millet - 1 day
	The best way to consume millets in the form of fermented porridge for 5 to 6 weeks

Oils: Sesame Oil / Niger seed oil.

Consume all above mentioned oils one week each and repeat the cycle. Take 2 to 3 spoons of oil and maintain gap of 30 mins between oils and decoctions

Source of oils should be strictly from bull driven wooden Ghana's Oils should be stored in glass or porcelain containers.

### **Meditation:**

Meditation is an important activity that must be practiced twice everyday for 15 minutes-at sunrise and sunset.

It is a process wherein one offers his/her gratitude to the almighty for bestowing everything required for the sustenance and well-being of all forms of life.

During meditation one needs to observe his/her breath i.e., inhalation and exhalation steadily with his/her eyes closed.

Meditation along with Siridhanya can cure us of all diseases, even the dreadful, unfathomable diseases.

### Kashaya (OCHRE) rays of the Sun:

During the first 7 minutes of the Sunrise and the last 7 minutes of the Sunset, Ochre (Kashaya varna) rays emanate from the Sun.

These rays have marvellous impact on the biochemical reactions in our body.

Dr.Khadar sir advises us to drench ourselves in these rays whenever there is an opportunity to do so.

### Walking:

Walking for atleast 75 minutes everyday at your own pace. This is the best form of exercise (Sahaja Yoga) meant for human being. It keeps us physically and mentally fit.

#### Ideal bedroom ambience:

Electronic gadgets are understood to be one of the innumerable factors that affect the biochemical reactions in our system. Dr. Khadar therefore says that it is best to avoid keeping computers, tablets, laptops, mobile phones etc., in the bedroom.

Sleeping in pitch dark rooms initiates a whole set of biochemical processes that are required to get deep sleep patterns that are essential to generate complete rest. For example, melatonin is one of the hormones that is found regulated well in a dark room sleeper. Many more processes not understood by man fall in place when we sleep in a pitch dark room

In addition to the above, follow Dr Khadar Lifestyle.

# Siridhanya and Kashaya for curing Cancer

- One should consume Siridhanya in form of ambali (fermented gruel) for minimum of 6 weeks.
- ❖ Eat one dry roasted sesame laddu made with palm jaggery once in a week. Diabetic patients with HbA1c less than 8 can eat sesame laddu with palm jaggery. Diabetic patients with HbA1c more than 8 can eat plain sesame laddu or they can include sesame seeds in their food.
- ❖ Walk well. How long you walk (90 minutes) is more important than how fast you walk.
- Follow the daily routine suggested by Dr. Khadar strictly.
- ❖ Do not stop your regular medicine suddenly. Reduce and stop your medicines gradually step by step as and when your health condition is getting better after following this lifestyle.
- ❖ You should start following this lifestyle along with your regular medicine and you can reduce and stop medicines gradually step by step.
- This is not a diet plan, rather it is a food habit and lifestyle.
- You can observe that by changing our food and food habit, we can bring back our health to normal.
- ❖ If the cancer spread (metastasis) to other parts, Take the respective protocol for the one which is severely affected by the cancer.

# Cancer Healing Protocols with Siridhanya & Herbal Decoctions

Millets Stay Hear

	Morning and Evening	Afternoon	Millet	S
1. Lung Cancer	Nyctanthes arbor-tristis Peepal Guava  Each type of decoction for one	Ginger Organic turmeric powder or bulb Japanese mug wort	Foxtail millet Little millet Barnyard millet Kodo millet Brown top millet	<ul><li>2 days</li><li>2 days</li><li>1 day</li><li>1 day</li><li>1 day</li><li>1 day</li></ul>
2. Bone Cancer	Nyctanthes arbor- tristis Peepal Guava	Fenugreek leaves Mint leaves Curry leaves	Little millet Brown top millet Kodo millet Barnyard millet Foxtail millet	- 2 days - 2 days - 2 days - 1 day - 1 day
	Each type of decoction for one week and repeat the cycle			

3. Brain Cancer	Nyctanthes arbor- tristis Peepal Guava  Each type of decoction for one	Ruta graveolens Organic turmeric powder or bulb Cinnamon sticks  e week and repeat the cycle	Foxtail millet Brown top millet Barnyard millet Kodo millet Little millet	<ul><li>2 days</li><li>2 days</li><li>2 days</li><li>2 days</li><li>2 days</li><li>2 days</li></ul>
4. Blood Cancer Lymphoma Thalassemia	Nyctanthes arbor- tristis Peepal Guava  Each type of decoction for one	Curry leaves Betel leaves (Remove the petiole) Papaya leaves	Kodo millet Brown top millet Barnyard millet Foxtail millet Little millet	- 3 days - 1 day - 1 day - 1 day - 1 day
5. Kidney and Prostate Cancer	Nyctanthes arbor- tristis Peepal Guava  Each type of decoction for one	Boerhavia diffusa Coriander leaves Banana stem e week and repeat the cycle	Brown top millet Little millet Barnyard millet Kodo millet Little millet	<ul><li>2 days</li><li>2 days</li><li>2 days</li><li>1 day</li><li>1 day</li></ul>
6. Breast and Lymph nodes Cancer	Nyctanthes arbor- tristis Peepal Guava  Each type of decoction for one	Pongamia pinnata Neem leaves Roselle leaves	Foxtail millet Brown top millet Barnyard millet Kodo millet Little millet	<ul><li>2 days</li><li>2 days</li><li>2 days</li><li>2 days</li><li>2 days</li><li>2 days</li></ul>
7. Mouth Cancer	Nyctanthes arbor- tristis Peepal Guava  Each type of decoction for one	Mint leaves Ginger Silver palm date leaves e week and repeat the cycle	Foxtail millet Brown top millet Barnyard millet Kodo millet Little millet	<ul><li>2 days</li><li>2 days</li><li>2 days</li><li>2 days</li><li>2 days</li><li>2 days</li></ul>
8. Thyroid, Pancreas and other endocrinal glands Cancer	Nyctanthes arbor- tristis Peepal Guava  Each type of decoction for one	Chrysanthemum leaves Tender tamarind or Drumstick leaves or flowers	Kodo millet Little millet Barnyard millet Foxtail millet Brown top millet	<ul><li>2 days</li><li>2 days</li><li>1 day</li><li>1 day</li><li>1 day</li></ul>
9. Stomach Cancer	Nyctanthes arbor- tristis Peepal Guava	Banana stem Fenugreek leaves Pongamia pinnata	Foxtail millet Brown top millet Barnyard millet Kodo millet Little millet	<ul><li>2 days</li><li>2 days</li><li>1 day</li><li>1 day</li><li>1 day</li><li>1 day</li></ul>
10. Skin Cancer	Nyctanthes arbor- tristis Peepal Guava	Spring onions Aloe vera Centella asiatica	Kodo millet Brown top millet Barnyard millet Foxtail millet Little millet	- 2 days - 2 days - 1 day - 1 day - 1 day
	Each type of decoction for one	e week and repeat the cycle		

11. Intestine Cancer	Nyctanthes arbor- tristis Peepal Guava  Each type of decoction for one	Pongamia pinnata Fenugreek leaves Senna	Kodo millet Brown top millet Barnyard millet Foxtail millet Little millet	<ul><li>2 days</li><li>2 days</li><li>2 days</li><li>1 day</li><li>1 day</li></ul>
12. Esophageal Cancer	Nyctanthes arbor- tristis Peepal Guava	Mint leaves Ginger Silver palm date leaves	Little millet Brown top millet Kodo millet Barnyard millet Foxtail millet	- 2 days - 2 days - 2 days - 1 day - 1 day
	Each type of decoction for one	e week and repeat the cycle		
13. Liver and Spleen Cancer	Nyctanthes arbor- tristis Peepal Guava	Ruta graveolens Fenugreek leaves Phyllanthus amarus	Kodo millet Brown top millet Barnyard millet Foxtail millet Little millet	<ul><li>2 days</li><li>2 days</li><li>2 days</li><li>1 day</li><li>1 day</li></ul>
	Each type of decoction for one week and repeat the cycle			
14. Ovarian and Uterus Cancer	Nyctanthes arbor- tristis Peepal Guava	Papaya leaves Betel leaves (Remove the petiole) Abutilon indicum	Little millet Brown top millet Barnyard millet Kodo millet Foxtail millet	<ul><li> 3 days</li><li> 1 day</li><li> 1 day</li><li> 1 day</li><li> 1 day</li></ul>
	Each type of decoction for on	e week and repeat the cycle		

# Vitamins

Vitamin deficiency (vitamin-D, vitamin-B12 etc.) is the main problem that haunts everyone in modern life from last 25 years. Various vitamins are the biochemical substances which are highly essential for our health. Lifestyle without sunlight exposure, working during late nights or night shifts, consuming non-nutrition grains which are grown in modern agriculture practices and many other facts are causing premature aging which is worrisome. Current medical industry recommends artificial vitamin supplements and injections as a temporary solution rather it fails to eradicate the original issue. Lot of vitamins are still available in our food. Nowadays it is more common to get vitamin-B12 and vitamin-D deficiency.

## Vitamin-B12

Pharmacy companies play major tricks in commercializing the people's illness. Vitamin-B12 is one of water-soluble vitamins is very helpful in creating microbial balance in our gut. Lot of microbes took shelter in the digestive system of human body and other animals from very long time. But the centralized meat production system is conveying the wrong message as if it is scientific to society that vitamin-B12 can only be obtained from meat and same has been done from last 20 years. It is just a scientific illusion.

No need to get frustration when you come to know you have got vitamin deficiency. Without depending on vitamin supplements or injections, you can overcome the deficiency naturally.

### There are 3 ways:

- You can overcome vitamin-B12 deficiency in 2-3 months by consuming curd and buttermilk prepared from desi cow's milk (A2 milk). Lactobacillus microbes will do this job for us by filling in our gut.
- You can overcome by consuming curd and buttermilk extracted from plant-based milk such as sesame seeds, safflower, groundnut etc. This practice was prevalent in most of the regions in our country. In addition to this, by consuming curd and buttermilk from milk extracted from little millet, foxtail millet, pearl millet, finger millet and coconut, you can overcome vitamin-B12 deficiency in 2-3 months.
- Soak coarsely powdered Siridhanya for 6-8 hours, then boil this for 10 mins with same soaked water. Now gruel is prepared. After cooling this gruel, cover it with a thin muslin/cotton cloth and let it rest for 7-8 hours so that gruel gets fermented. Consume this fermented gruel by putting salt and or any sambar/dal/or any curry which you like. If you follow this method, it will help to increase vitamin-B12 production in your body itself.

Cow's milk is hazardous for our environment. From environmental point of view 2nd and 3rd methods look more appropriate.

In addition to this, vitamin-B12 is obtained in abundance along with calcium from the plant-based milks as mentioned already.

# Vitamin-D

In modern lifestyle, it is rare that people see the sunlight or exposing their body to sunlight has been very rare. Either from parties or from software jobs, night life has become more. Hence getting up early and watching sunlight has become a rare occurrence. Apart from these, apartment life in cities is keeping people away from light and heat of the sun. Plenty of vitamin-D is produced in by exposing our body to orange color sun during sunrise and sunset. Because of above mentioned reasons vitamin-D deficiency has been increasing in human body from last 20-30 years. This creates imbalance in production of antibodies which are responsible for increasing our immunity, bone health and series of biochemical reactions. All these lay the foundation for very long-term diseases. Pharmacy companies are looting people by supplying bogus vitamin-D supplements. Yet these ailments are not cured. It is possible to cure only from the vitamin-D which is produced in our body.

### How to overcome vitamin-D deficiency naturally in people who cannot get sunlight?

Sun-dry the naturally grown mushrooms for 2 days, prepare various dishes using these mushrooms. You can overcome vitamin-D deficiency by consuming these sun-dried mushrooms twice a week. The chemical named 'Ergo Sterol' found in fresh mushrooms is converted into vitamin-D in sunlight. Soak

these sun-dried mushrooms in water for 2-3 hours, prepare any dish of your choice by using the same water used for soaking and consuming will help you overcome vitamin-D deficiency.

It is better if people realize that the most natural and simplest way to overcome vitamin-D deficiency is to expose themselves to sunlight during dawn and dusk. If you apply sesame oil (bull-driven extracted oil) to your face, body and expose to sunlight for about 20 mins twice a week, then you can get vitamin-D sufficient for your body for whole week. (Hence our ancestors have taught us to get up before dawn and to do suryanamaskar.)

# Cooking Oils Bull driven Ghani Oils – Healthy oils.

In the name of Science, development and economic progress Our natural food cultures all over the world have been completely destroyed by the Industrial food culture which is monotype.

Through refined oil world is being fed slow poison oils extracted through Bull driven wooden Ghanis are the real cooking oils which are healthy.

By using Bull driven wooden Ghani oils the money of the villages remains in the village only. If and when the city folk also respect the village produced oils instead of refined oils the city money will flow into the villages. Only then sustainable, independent village Swarajya dream can become a nearby.

### When you use Bull driven Wooden Ghani Oils -


You would create employment for village folk. One Bull driven Wooden Ghani oil gives job for two people.

Your money starts flowing into villages instead of MNC's and strengthen the village economy.

One Bull driven wooden Ghani serves 4 bulls going into slaughter house.

You and your younger generations would enjoy the wealth of health (AROGYA SIRI).





Depending upon the nature of local weather and soil specific oil seeds are made available.

Let the oil seeds of local, native origin be grown and oil be extracted by Bull driven wooden Ghani's.

Dry the oils thus extracted be sundried for a day which assures shelf life of 4 to 6 months easily. Growing kids till the age of 25 can comfortably use these oils well. After the age of 25 one can use the oils in a balanced fashion.

Brain, liver, pancreas, and spleen etc (Soft parts) are basically made of fat material (75%). Hence the need of real natural oils for kids that are growing.

Industrial food culture advertises fat free, cholesterol free oils which are far from truth.

Around 1980's in the name of aflatoxins, high cholesterol local oils (ground nut and coconut oils) were given a bad certificate by these companies through ads and some experts. (manipulated articles in the press). Systematically refined oils took over all the world climinating "local oil "cultures.

"Our country will develop only when we learn to respect our Farmers and Women"

-Dr. Khadar Valli

### What is wrong with the present refined oils

### 1. Adulteration

**Animal fat :** The left-over meat from the huge corporations is boiled to extract the fat has been used to adulterate present refined oils.

**Mineral Oils**: Refinery industry produces enormous amounts lower octane transparent mineral oils which cannot be used as (diesel or petrol) fuel. These oils are also slowly finding themselves in the cooking oils.

## 2. Use of plastic

The cooking oils (for transportation and for plastic companies business) have been packeted in plastic containers of various kinds till the people use in their kitchens. This process impacts nanoparticles of plastic of various kinds into our bodies and intestines especially where absorption nutrients gets affected due to hydrophobic nature of these adhering nanoparticles of plastic leading to various diseases.

3. The companies use lot of chemicals and high temperature and pressure in the industrial process to extract oils, stabilize oils and transport oils. These are of course dangerous for human health.

### Then How do you make cooking oils

Our ancestors were extracting oils using bulls driving the Wooden Ghanis oils thus extracted were natural and safe for human consumption. When you extract this way, oil does not get heated. Bull driven wooden ghani oils are extracted at NTP (normal temperature and pressure).

Now a days some companies produce oils in the name of cold pressed oils in wooden Ghanis but use machines (RPM being high) to maximize extraction but sacrificing the quality (NTP) is not maintained due to high pressures generated by machines (high RPM).



# What are the oils that are good for us?

Any oil produced by Bull driven Wooden Ghani's is good. All oils have their own medicinal properties. Diversified oil seeds to extract oils is important. Local oil seeds are best suited for the people of that particular region.

To minimize photochemical reactions, the oils thus extracted to be stored in transported in steel vessels or amber coloured glass bottles. This ensures the oils to be healthy even after 4 to 6 months. **Our local oils – 1. Ground nut oil** 

- 2. Coconut oil
- 3. Sesame seed oil
- 4. Niger seed oil
- 5. Safflower oil
- **1. Ground nut oil**: This oil has Resveratrol a phenolic compound which neutralizes many toxic elements in the body. This works as anti-bacterial, anti-viral, anti-inflammatory and anti-aging agent. This is especially good for many heart related diseases.
- 2. Coconut oil: Lauric acid is high in coconut oil. The smoke point is also high for this oil (177°). Hence, you can make deep fried items like sweets, Puri, Vada, Chips, Wedges, etc. Hormone imbalance, Thyroid issues and Autism are a few of the health problems that this oil is useful.
- **3. Sesame seed oil:** Vitamin E which is important for our immunity building, is present in this oil. Pickling process of any pickles, this is the preferred oil all across India. Antioxidant and anti-inflammatory agents are present in this oil. Pulihogare, colored rice, etc are prepared using this oil in Ayurveda. Arthritis, Rheumatism, skin diseases find solutions in this oil.
- **4. Niger seed oil:** Linoleic acid and Niacin are high in this oil. These two factors are involved in nerves and brain cells regeneration and cleaning. Besides helping the cosmetic wellness and health of skin. This oil has immense role in mental illnesses like Parkinson's, Alzheimer's. This oil can be directly used as Ghee. Sweets, pickles and chutney powder preparations find this oil to be very suitable. Traditionally temples are known to use this oil for "Naivedya" and "Prasada" in large quantities.
- **5. Safflower oil:** This oil is rich in P.U.F.A (Poly unsaturated fatty acids). This is very much a neutral oil in its taste and flavor. Smoke point is also high hence good for deep frying. Lactating women find help in producing milk for their babies using this oil.

### **Sweetener**

Whole world is producing and consuming artificial sweet in the form of sugar by using sugarcane from last 50 years. It is required to spend 28,000 litres of water for producing 1 kg of sugar. This is an offence from the environmental perspective. Our ancestors were extracting jaggery from environment-friendly trees such as Wild Date Palm, Palmyra Palm, Fishtail Palm and Dates trees. Even today we can see extraction of jaggery from Wild Date Palm trees in surrounding places near Kolkata.

Jaggery has been extracted from Palmyra Palm tree even in our own places like Ramanagar, Mandya, Hampi and some other places. This way by being environment-friendly and without wasting even 1 litre of water also, we can prepare sweet for our human race. Sugarcane jaggery played major role in bringing lot of health disorders like diabetes, Blood Pressure (B.P), immunity related issues etc. The main reason being Sugar contains more portion of Glucose. But palm jaggery (extracted from all kind of Palm trees) contain more portion of Fructose, which is the boon for our human race.

Botanical Name	Common Name
Borassus flabellifer	Palmyra Palm
Phoenix sylvestris	Silver date Palm
Caryota urens	Fishtail Palm
Phoenix dactylifera	Date Palm

# Botanical names & common names of medicinal plants

	Botanical name	English name	Kannada Name	Telugu Name	Hindi name
1	Nyctanthes arbor- tristis	Night Jasmine	ಪಾರಿಜಾತ	పారిజాత	हरशिंगार
2	Coriandrum sativum	Coriander	ಕೊತ್ತಂಬರಿ ಸೊಪ್ಪು	కొత్తిమీర	हरा धनिया
3	Boerhavia diffusa	Punarnava	ಪುನರ್ನವ	పునర్నవ	पुनर्नवा
4	Bryophyllum pinnatum	Bryophyllum	ಬ್ರಯೋಫಿಲಮ್ ರಣಪಾಲ	රಣపాల	पत्थर चट्टा
5	Phyllanthus amarus	Stone breaker	ಕಿರು ನೆಲ್ಲಿ / ನೆಲ ನೆಲ್ಲಿ	నేలనల్లి	भुंई आंवला
6	Tinospora cordifolia	Giloy	ಅಮೃತಬಳ್ಳಿ	తిప్పతిగ	गिलोय
7	Trigonella foenum- graecum	Fenugreek	ಮೆಂತ್ಯ	మెంతి ఆకు	मेथी
8	Mentha arvensis	Mint	ಪುದೀನ	పుదీన	पुदीना
9	Moringa oleifera	Drumstick	ನುಗ್ಗೆ	మునగ	सहजन के पते
10	Syzigium cumini	Jamun	ನೇರಳೆ	నేరేడు	जामुन
11	Coccinia indica	Ivy Gourd	ತೊಂಡೆಕಾಯಿ	దొండకాయ	कुंदरू

12	Aegle marmelos	Bael	ಬಿಲ್ವ ಪತ್ರೆ	మారేడు/ బిల్వ	बेल
13	Pongamia pinnata	Pongamia	ಹೊಂಗೆ	కానుగ	करंज
14	Tamarindus indica	Tamarind	ಹುಣಿಸೆ	చింత	इमली
15	Hibiscus cannabinus	Roselle	ಪುಂಡಿ / ಗೋಂಗೂರ	గోంగూర	लाल अम्बारी
16	Piper Betle	Betel leaf	ವೀಳ್ಯದೆಲೆ	తమలపాకు	पान के पत्ते
17	Azadirachta indica	Neem	ಬೇವು	వేప	नीम
18	Ficus religiosa	Peepal	ಅರಳಿ	ರಾವಿ	पीपल
19	Ocimum sanctum	Holy Basil	ತುಳಸಿ	తులసి	तुलसी
20	Opuntia littoralis	Cactus	ಚಪ್ಪಟೆ ಕಳ್ಳಿ	నాగ భెముడు	नाग फनी
21	Rauwolfia serpentina	Sarpagandha	ಸರ್ಪಗಂಧ	సర్పగంధ	सर्पगंधा
22	Cuminum cyminum	Cumin/Jeera	ಜೀರಿಗೆ	జిలకర్ర	जीरा
23	Curcuma longa	Turmeric	ಅರಶಿನ	పసుపు	हल्दी
24	Cynodon dactylon	Bermuda grass	ಗರಿಕೆ ಹುಲ್ಲು	ಗರಿ <u>ತ</u>	दूब घास
25	Phoneix sylvestris	Wild Datepalm	ಈಚಲ ಮರ	ఈత చెట్టు	खजूर या सेंधी
26	Brassica juncea	Mustard	ಸಾಸಿವೆ	ಆವಾಲು	सरसों
27	Piper nigrum	Black Pepper	ಕರಿ ಮೆಣಸು	మిరియాలు	काली मिर्च
28	Gingiber officinale	Ginger	ಶುಂಠಿ	అల్లం	अदरक
29	Ruta graveolens	Common rue	ನಾಗದಾಳಿ	సదాపాకు	सदापा
30	Psidium guajava	Guava	ಪೇರಲ / ಸೀಬೆ	జామ పండు	अमरूद
31	Cocos nucifera	Coconut	ತೆಂಗು	కొబ్బరి చెట్టు	नारियल
32	Arachis hypogaea	Groundnut/ Peanut	ಶೇಂಗಾ / ಕಡ್ಲೆಕಾಯಿ	ವೆರು	मूंग फली
33	Musa paradisiaca	Banana	ಬಾಳೆ	<b>ම</b> රස්	केला
34	Acacia ferruginea	Safed khair	ಬನ್ನಿ	ఖదిరము	खैर
35	Anethum graveolens	Dill / Dillweed	ಸಬ್ಸಿಗೆ	శతపుష్పి	सोआ
36	Cinnamomum verum	Cinnamon	ಚಕ್ಕೆ / ದಾಲ್ಚಿನ್ನಿ	దాల్చిన చెక్క	दालचीनी
37	Sesamum indicum	Sesame	ಎಳ್ಳು	నువ్వులు	<u></u> ਰਿਕ
38	Cassia auriculata	Senna	ಸೋನಾಮುಖಿ / ತಂಗಡಿ	తంగేడు	सनाय
39	Pimenta dioica	Allspice	ಸರ್ವಸುಗಂಧಿ	సర్వసుగంధి	आल स्पाइस
40	Daucus carota	Carrot	ಕ್ಯಾರೆಚ್	క్యారెట్	गाजर
41	Benincasa hispida	Ash gourd	ಬೂದುಗುಂಬಳಕಾಯಿ	ಬಾಡಿದಗುಮ್ಮಡಿಕಾಯ	राख लौकी
42	Cucumis sativus	Cucumber	ಸೌತೆಕಾಯಿ	కీర దోస	ककड़ी
43	Lagenaria siceria	Bottle gourd	ಸೋರೆಕಾಯಿ	సౌరకాయ	लौकी
44	Ziziphus mauritiana	Ber	ಬಾರೆ ಹಣ್ಣು	రేగుపండు	बेर
		l		l	

45	Murraya koenigii	Curryleaf	ಕರಿಬೇವು	కరివేపాకు	करि पता
46	Solanum lycopersicum	Tomato	ಟೊಮ್ಯಾಟೋ	టమాటో	टमाटर
47	Carica papaya	Papaya	ಪರಂಗಿ	బొప్పాయి	पपीता
48	Phyllantus emblica	Goose berry	ಬೆಟ್ಟದ ನೆಲ್ಲಿ	ఉసిరి	आंवला
49	Beta vulgaris	Beetroot	ಬೀಟ್ರೂಟ್	బిట్రూట్	चुकंदर
50	Aloevera	Aloevera	ಲ <mark>ೇ</mark> ಳೆಸರ	కలబంద	एलोवेरा
51	Bacopa monnieri	Brahmi	ಬ್ರಾಹ್ಮಿ	బ్రాహ్మి	ब्राहमी
52	Guizotia abyssinica	Niger	ಹುಚ್ಚೆಳ್ಳು	వెర్రి నువ్వులు	राम तिल
53	Ricinus communis	Castor	ಔದಲ / ಹರಳೆ	ఆముదం/చమురు	अरंडी
54	Chrysanthemum morifolium	Chrysanthemu m	ಸೇವಂತಿಗೆ	చామంతి	गुलदाउदी
55	Matricaria chamomilla	Chamomile	ಕ್ಯಾಮೊಮೈಲ್	చమోమిలే	चमोमिले
56	Cymbopogon citratus	Lemongrass	ನಿಂಬೆ ಹುಲ್ಲು	నిమ్మగడ్డి	लेमन घास
57	Carthamus tinctorius	Safflower	ಕುಸುಬೆ	కుసుమ	कुसुम
58	Annona squamosa	Custard apple	ಸೀತಾಫಲ	సీతాఫలం	शरीफा
59	Artemisia vulgaris	Japanese Mugwort	ಮಾಚಿಪತ್ರೆ	మాచిపత్ర	माज्तरी/मास्तारी
60	Abutilon indicum	Mallow	<u> </u>	అతిబల	कंघी
61	Centella asiatica	Saraswathi	ಒಂದೆಲಗ	సరస్వతి	सरस्वती
62	Tridax procumbens	Tridax	ಜಯಂತಿ ಗಿಡ	గడ్డి చామంతి	कान फुलि

